





Delta Pack

Ready to install

The performance of our Si-10 with ducting for install next-to the air conditioning unit.

- Up to 5.5 tons
- Wall mounted units

- 5 gph max. flow
- 33' max. discharge



Sauermann[®]

Key features

- High performing
- Easy installation
- Reversible mounting



Delta Pack tech specs

MAX. FLOW RATE: 5.0 gph

MAX. DISCHARGE HEAD: 33ft; flow rate = 1 gph

MAX. PRESSURE: 46ft; flow rate = 0 gph

SOUND LEVEL AT 3.3FT: 23 dBA according to EN ISO 3744 (Measured at LNE lab, pump operating with water, out of application)

POWER SUPPLY: 120 V \sim 60 Hz - 14 W (DP10UL01UN12) 230 V \sim 50/60 Hz - 14 W (DP10UL01UN23)

INSULATION CLASS: Double Insulation

DETECTION LEVELS: On: ²³/₃₂" • Off: ¹⁵/₃₂" • Safety: ¹³/₁₆"

SAFETY SWITCH: NC 8A resistive - 250 V

THERMAL PROTECTION: 240°F auto-reset

OPERATING CONDITIONS: 70%: 3s ON – 1s OFF

COVER DIMENSIONS: L 61/2" x W 61/2" x H 23/8" DUCT DIMENSIONS: L 30" x W 3" x H 23/8"

SAFETY STANDARDS: UL / CSA certified by Intertek

RoHS & WEEE DIRECTIVES: Compliant

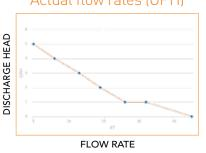
PACKAGING: 3.3 lbs - L 301/4" x W 79/32" x H 23/4"

MASTERPACK: 10 pieces



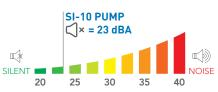


Actual flow rates (GPH)





Sound level







Recommended accessories



Clear PVC hose, 1/4" i.d.

• ACC 00105: 16ft roll • ACC 00150: 164ft roll

• ACC 00151: Reinforced, 164ft roll



Self-sealing fitting to connect discharge tube to drain pipe.

• 6 pcs, for 1/4" i.d.



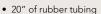
Anti-siphon fitting

ACC 00216: 5 pcs, for 1/4" i.d.

What's in the box



- · Si-10 piston pump
- 5' power cable: 2 power wires, 2 safety contact wires
- Anti-vibration mounting bracket
- Pump cover
- 30" of ductline



- Rubber joint for junction with the AC unit:
 - Ceiling duct cover

 - 4 screws, 4 wall anchors, & 2 washers



SCAN THIS QR CODE TECHNICAL INFORMATION