# **Specification Sheet**

# SHR 200

# Heat Recovery Ventilator

Product #: 99225



Fantech's side port connection HRV for budget conscious house projects, the SHR 200 unit brings a continuous supply of fresh air into a home while exhausting an equal amount of contaminated air. During winter, fresh incoming air is tempered by the heat that is transferred from the outgoing air so you save on energy costs, while during summer, the incoming air is pre-cooled if the house is equipped with an air cooling system. The SHR 200 is equipped with automatic defrost mechanisms so you can use your HRV all year long.

#### Features

- Fans with backward curved blade
- Electrostatic filters (washable)
- Aluminum heat recovery core
- Removable screw terminal for easy connection
- Lighweight 59.5 lbs (27Kg)
- Multiple speed operation

#### **Optional Controls**

- ECO-Touch™ (#44929) Programmable Touch Screen Wall Control
- EDF7 (#44883) Electronic multi-function dehumidistat
- EDF1 (#40375) Multi-function dehumidistat
- RTS2 (#40164) 20 minute timer over-ride
- RTS5 (#44794) 20/40/60 minute timer
- MDEH1 (#40172) Dehumidistat

# **Specifications**

Duct size

6" (152 mm)
120/1
240 W

- Voltage/PhasePower rated
- Amp
- 2.3 A
- Average airflow
   @ 0.4" P<sub>s</sub> (100Pa)
- 195 cfm (92 L/s)

#### **Fans** Two (2

Two (2) factory-balanced fans with backward curved blades. Motors come with permanently lubricated, sealed ball-bearings to guarantee long life and maintenance-free operation.

#### **Heat Recovery Core**

Aluminum heat recovery core covered by a limited lifetime warranty. Core dimensions are 12" x 12" ( $305 \times 305 \text{ mm}$ ) with a 15" (380 mm) depth. Our heat exchangers are designed and manufactured to withstand extreme temperature variations.

#### Defrost

A preset defrost sequence is activated at an outdoor air temperature of 23°F (-5°C) and lower. During the defrost sequence, the supply blower shuts down & the exhaust blower switches into high speed to maximize the effectiveness of the defrost strategy. The unit then returns to normal operation, and continues cycle.

#### Serviceability

Core, filters, fans and drain pan can be easily accessed through latched door. Core conveniently slides out on our new easy glide core guides. 22" (559 mm) of clearance is recommended for removal of core.

# Case

24 gauge galvanized steel. Baked powder coated paint.

# Insulation

Cabinet is fully insulated with 1" (25 mm) high density expanded polystyrene.

# Filters

Two (2) washable electrostatic panel type air filters 11.75" (298mm) x 15" (380mm) x 0.125" (3mm).

# Controls

External three (3) position (Low/Stand By/Medium) rocker switch that will offer continuous ventilation. Fantech offers a variety of external controls. (see controls)

# Installation

Unit is typically hung by using installation kit supplied with unit. Mounting bolts provided on top four (4) corners of unit. An optional wall bracket is available.

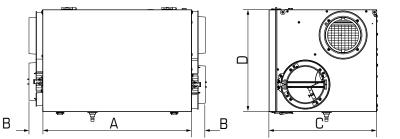
# Warranty

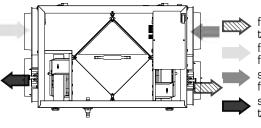
Limited lifetime on aluminum core, 7 year on motors, and 5 year on parts.





#### **Dimensions & Airflow**






fresh air to inside fresh air from outside stale air from inside stale air to outside

Model	A		В		C		D	
	in	mm	in	mm	in	mm	in	mm
SHR 200	28	710	2 1/g	55	17 <sup>1</sup> / <sub>4</sub>	438	20 1/2	522

SHR 200 28 710 2 1/8 55 1/1/4 438 20 1/2 522 Clearance of 22" (559 mm) in front of the unit is recommended for removal of core. All units feature three foot plug-in power cord with 3-prong plug.

#### **Ventilation Performance**

in.wg. (Pa)	0.2 (50)	0.4 (100)	0.6 (150)	0.8 (200)	1.0 (250)
	cfm (L/s)				
Net supply airflow	222 (105)	195 (92)	157 (74)	119 (56)	85 (40)
Gross supply airflow	227 (107)	197 (93)	159 (75)	119 (56)	87 (41)
Gross exhaust airflow	227 (107)	197 (93)	159 (75)	119 (56)	87 (41)



#### Energy performance

Heating	Supply temperature		Net airflow		Consumed power	Sensible recovery efficiency	Apparent sensible effectiveness	Latent recovery/moisture transfer
	°F	°C	cfm	L/s	W	%	%	-
	32	0	59	28	108	62	74	0.03
	32	0	117	55	154	62	71	0.02
	32	0	193	91	246	58	66	0.02
	-13	-25	117	55	154	58	61	-0.01

#### **Requirements and standards**

- Complies with the UL 1812 requirements regulating the construction and installation of Heat Recovery Ventilators
- Complies with the CSA C22.2 no. 113 Standard applicable to ventilators
- Complies with the CSA F326 requirements regulating the installation of Heat Recovery Ventilators
- Technical data was obtained from published results of test relating to CSA C439 Standards

#### Contacts

	Date:	
Model:	Project #:	
	Contractor:	
	Model:	Model: Project #:

United States 10048 Industrial Blvd. • Lenexa, KS 66215 • 1.800.747.1762 • www.fantech.net Canada 50 Kanalflakt Way • Bouctouche, NB E4S 3M5 • 1.800.565.3548 • www.fantech.net

Fantech, reserves the right to modify, at any time and without notice, any or all of its products' features, designs, components and specifications to maintain their technological leadership position.

#### **Distributed by:**

