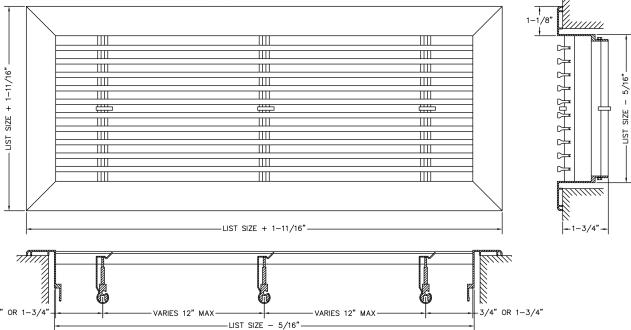


SUBMITTAL Bar Linear Grille w/ Removable Core





- Fully extruded, high quality aluminum construction for a stylish appearance.
- Core is fully removable, and held in place with pressure clips.
- Fixed blades parallel to the long dimension.
- Sections over 84" are joined for continuous lengths with aligning pins provided.
- Available on 1/2" increments as standard. Custom sizes svailable down to 1/16" increments.
- Available with durable powder coat finish.



'4" OR 1-3/4"	VARIES 12" MAX — VARIES 12" I	
	ct a Mounting Option A - Screw Holes B - Spring Clips	3 DAY SHIP ANY SIZE. ANY MODEL. GUARANTEED
15 - 15° Deflection 30 - 30° Deflection 82 - 0° Air Flow 84 - 0° Heel Proof 3. Specify the Length x Height Dimension	<u>C</u> - Concealed Brackets <u>D</u> - Sidewall Screw Holes <u>TB</u> - No Mounting	Additional Options See specific submittal pages for options listed below. D - Opposed Blade Damper E - Reinforced Floor J - Concealed Mud-In Flange
Inches MM		☐ <u>H</u> - Hidden Drywall Flange ☐ <u>N</u> - No Flange
4. Select a Finish W White <u>FB</u> - Flat Blac S Silver Special:	5. Select a Lead Time k	Project / Location: Architect: Engineer:



Contractor:

M Mill

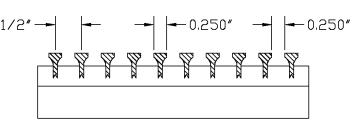


BLADE OPTIONS

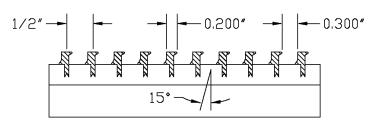
-00 0° 13/64" blades on 1/2" centers



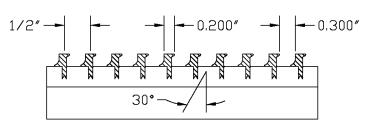
-01 0° 1/4" blades on 1/2" centers



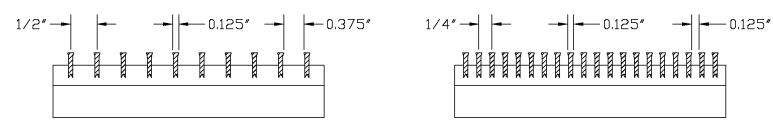
-15 15° 13/64" blades on 1/2" centers



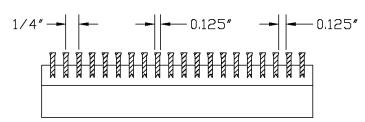
-30 30° 13/64" blades on 1/2" centers



-82 0° 1/8" blades on 1/2" centers



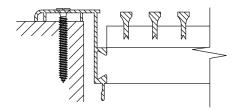
-84 0° 1/8" blades on 1/4" centers





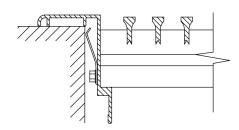
MOUNTING

-A Screw Holes



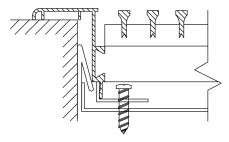
Color matched screws with countersunk screw holes.

-BSpring Clips



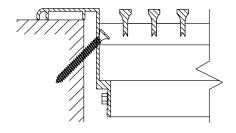
Hidden clips behind the flange to keep the grille secure in the opening. Only suitable for floor & sill applications.

-C Concealed Brackets



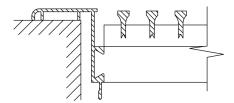
Product is fastened to duct-mounted brackets, which are concealed behind the blades.

-D Sidewall Screw Holes



Screw holes are drilled at a 45° angle on inner flange.
Only available with Removable Core.

-TBNo Mounting



Designed for lay-in ceiling and custom applications. For lay-in, order 2" under to account for flange.

e.g. 22" x 10" will have O.D. 23-11/16" x 11-11/16" and fit a standard 24" x 12" T-bar opening.

Phone: (519) 737-1199 Fax: (519) 737-1831 Email: mail@dayus.com Web: www.dayus.com S290 Pulleyblank St., RR#1 Windsor, Ontario N9G 0B8

