



3-Speed

Submittal Data Sheet **SD100**

EFFECTIVE 6/29/15

SUBMITTAL DATA APPROVAL						
For:						
Job:						
Date Submitted:	Ву:					
Date Approved:	Ву:					
Model Number:	Quantity:					
Model Number: _	Quantity:					
Model Number: _	Quantity:					
Model Number: _	Quantity:					





CULUS US DESIGN • US BUILT • PATENTED

Single speed and 3-speed, stainless, bronze and cast iron, circulators with patented serviceable Green Eco Replacement Cartridge™

Wet-rotor, maintenance free, circulating pumps

AM7

AM10

AMR

AM2

AM3

AM₅

AM₆

Features:

Single Speed

The revolutionary "Green Eco Cartridge™ Design" is the heart of the circulator and contains all moving parts. It has the only field replaceble and field serviceable cartridge on the market. In case of failure, competitive manufacturers have to replace their entire cartridge, motor assembly or pump, increasing the foot print on the environment and doubling the c cartridge with water and reinstall it. Simple, cost effective, patented.

SPECIFICATIONS

- Maximum water temperature 110°C/230°F
- Maximum working pressure 125 psi
- Maximum ambient temperature with 230°F fluid is 104°F
- Minimum inlet pressure 2 psi
- · Electrical Ratings 120V, 60Hz
- *For addition of 10ft line cord with grounded plug, add "L" at the end of each product number*

MATERIALS OF CONSTRUCTION

Components

STAINLESS STEEL: Wear ring, bearing support, cartridge sleeve,

rotor sleeve, rotor cover STEEL: Motor housing

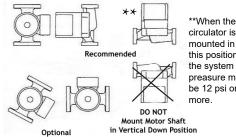
ALUMINIM OXIDE CERAMIC: Shaft

CARBON IMPREGNATED: Radial bearings

CAST IRON: Pump housing (volute) (Closed Systems) STAINLESS AND LEAD FREE BRASS: Open systems EP (Ethylene Propylene Rubber): 0-ring and gaskets

POLYPROPYLENE: Impeller

Mounting Positions



circulator is mounted in this position the system preasure must be 12 psi or

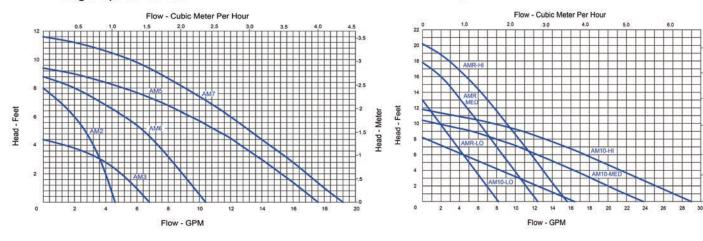
For Indoor Use Only

Model	Ampere	Connection	Housing Material	Accepts Check Valve	Speed
AM2-RCI	0.25	3/4" NPT	Stainless Steel	-	1
AM3-BE1	0.46	3/4" Sweat	Bronze	-	1
AM3-BC1	0.46	1/2" Sweat	Bronze	-	1
AM3-ST1	0.46	3/4" NPT	Stainless Steel	-	1
AM3-SUEV1	0.46	Union, 3/4" Sweat	Stainless Steel	20mm	1
AM3-SUCV1	0.46	Union, 1/2" Sweat	Stainless Steel	20mm	1
AM5-F1	0.54	Flange, 2 Bolt	Cast Iron	-	1
AM5-FV1	0.54	Flange, 2 Bolt	Cast Iron	25mm	1
AM5-BF1	0.54	Flange, 2 Bolt	Bronze	-	1
AM5-BFV1	0.54	Flange, 2 Bolt	Bronze	25mm	1
AM5-SF1	0.54	Flange, 2 Bolt	Stainless Steels	-	1
AM5-SFV1	0.54	Flange, 2 Bolt	Stainless Steel	25mm	1
AM6-BE1	0.54	3/4" Sweat	Bronze	-	1
AM6-BC1	0.54	1/2" Sweat	Bronze	-	1
AM6-ST1	0.54	3/4" NPT	Stainless Steel	-	1
AM6-SUEV1	0.54	Union, 3/4" Sweat	Stainless Steel	20mm	1
AM6-SUCV1	0.54	Union, 1/2" Sweat	Stainless Steel	20mm	1
AM7-F1	0.6	Flange, 2 Bolt	Cast Iron	-	1
AM7-FV1	0.6	Flange, 2 Bolt	Cast Iron	25mm	1
AM7-BF1	0.6	Flange, 2 Bolt	Bronze	-	1
AM7-BFV1	0.6	Flange, 2 Bolt	Bronze	25mm	1
AM7-SF1	0.6	Flange, 2 Bolt	Stainless Steel	-	1
AM7-SFV1	0.6	Flange, 2 Bolt	Stainless Steel	25mm	1
AMR-3F1		Flange, 4 Bolt	Cast Iron	-	3
AMR-3FV1	Hi: 0.79	Flange, 4 Bolt	Cast Iron	25mm	3
AMR-S3F1	Med: 0.62 Lo: 0.46	Flange, 4 Bolt	Stainless Steel	-	3
AMR-S3FV1		Flange, 4 Bolt	Stainless Steel	25mm	3
AM10-3F1		Flange, 4 Bolt	Cast Iron	-	3
AM10-3FV1	Hi: 0.75	Flange, 4 Bolt	Cast Iron	32mm	3
AM10-S3F1	Med: 0.60 Lo: 0.45	Flange, 4 Bolt	Stainless Steel	-	3
AM10-S3FV1		Flange, 4 Bolt	Stainless Steel	32mm	3

PERFORMANCE DATA

Single Speed Curves

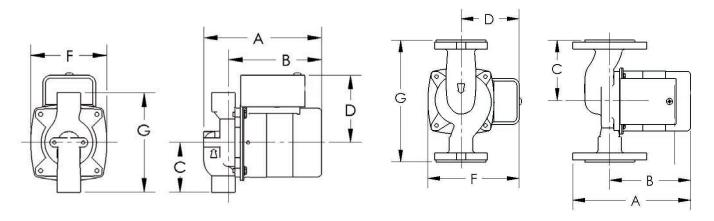
3 - Speed Curves



Note: Units with check valves have slightly lower performance. (Curves available upon request)

PUMP DIMENSIONS & WEIGHT

		Α		В		С		D		•	G		Ship Wt.	
Model	in.	mm	in.	mm	in.	mm	in.	mm	in.	mm	in.	mm	Lbs.	Kg
AM2-RCI	5-1/2	140	4-5/8	117	2-3/8	60	3-3/16	81	3-3/8	86	5	127	5.1	2.3
AM3-BE1, AM3,BC1	5-1/2	140	4-5/8	117	2-1/4	57	3-3/16	81	3-3/8	86	4-1/2	114	4.6	2.1
AM3-ST1	5-1/2	140	4-5/8	117	2-3/8	60	3-3/16	81	3-3/8	86	5	127	4.8	2.2
AM3-SUEV1, AM3-SUCV1	5-1/2	140	4-5/8	117	3-1/4	83	3-3/16	81	4-7/8	124	6-13/16	173	5.1	2.3
AM5-F1, AM5-FV1, AM5-SF1, AM5-SFV1	6-5/16	160	4-3/8	111	3-3/16	81	3-3/16	81	4-7/8	124	6-3/8	162	6.6	3.0
AM5-BF1, AM5-BFV1	6-1/8	156	4-3/16	106	3-3/16	81	3-3/16	75	4-5/8	117	6-3/8	162	7.1	3.2
AM6-BE1, AM6-BC1	5-1/2	140	4-5/8	117	2-1/4	57	3-3/16	81	3-3/8	86	4-1/2	114	4.6	2.1
AM6-ST1	5-1/2	140	4-5/8	117	2-3/8	60	3-3/16	81	3-3/8	86	5	127	4.8	2.2
AM6-SUEV1, AM6-SUCV1	5-1/2	140	4-5/8	117	3-1/4	83	3-3/16	81	4-7/8	124	6-13/16	173	4.65	2.3
AM7-F1, AM7-FV1, AM7-SF1, AM7-SFV1	6-5/16	160	4-3/8	111	3-3/16	81	3-3/16	81	4-7/8	124	6-3/8	162	6.6	3.0
AM7-BF1,AM7-BFV1	6-1/8	156	4-3/16	106	3-3/16	81	3-3/16	75	4-5/8	117	6-3/8	162	7.1	3.2
AMR-3F1, AMR-3FV1, AMR-S3F1, AMR-S3FV1	6-1/2	165	4-9/16	116	2-3/4	70	3-3/16	81	4-7/8	124	6-3/8	162	7.6	3.4
AM10-3F1, AM10-3FV1, AM10-S3F1, AM10-S3FV1	6-11/16	170	4-3/4	121	2-3/4	70	3-3/16	81	4-7/8	124	6-3/8	162	7.9	3.6



88C Jefferson Blvd, Warwick, RI 02888 • 401-785-3000 • www.AquaMotionHVAC.com • info@AquaMotionHVAC.com