

P: 800.961.7370 www.solerpalau-usa.com

MODEL TRC500

(Energy Recovery Ventilators (ERV))





Specifications

<u> </u>					
Ventilation Type: Static Plate, Heat and Humidity Transfer					
Typical Airflow Range: 200-540 CFM					
AHRI 1060 Certified Core: One L85					
Airflow Rating Points (for AHRI): 450 CFM and 338 CFM					
Motors: One, 0.6 hp (Single Phase)					

V	Hz	Phase	FLA	Min. Cir. Amps	Max. Overcurrent Protection Device
115	60	Single	7.0	8.8	15
208-230	60	Single	3.5	4.4	15

Standard Features: Non-Fused Disconnect

24 VAC Transformer/Relay Package

Filters: Two total, MERV 8, 2" pleated, 14" x 20" nominal size

Weight: 141 lbs (unit), 160 lbs (in carton)

Dimensions

200 lbs (on pallet), up to 3 units on 40 lb pallet

Shipping Dimensions: 48" L x 41" W x 18" H (in carton) 55" L x 42" W x 22" H (on pallet)

Core Performance

	IOIIII	rw		
Airflow CFM	ESP in H ₂ O	Watts	Temp EFF%	Total EFF% Winter/Summer*
225	1.25	335	81	76/66
338	1.00	420	77	71/61
380	0.90	470	75	69/59
450	0.65	550	73	66/56
540	0.25	640	70	62/52
575	0.00	690	69	61/51
600	-0.25	735	68	60/50

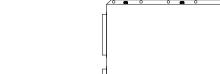
*At AHRI 1060 standard conditions

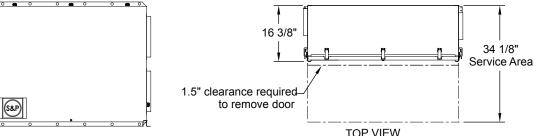
(Contact Factory for certified data for core components.)

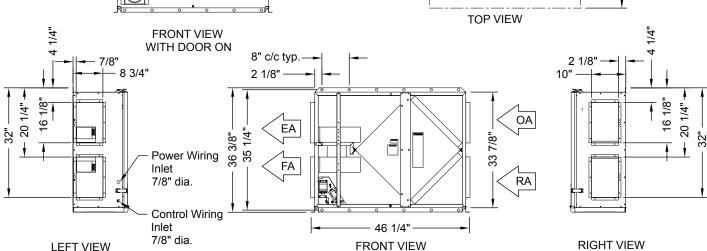
Note: Watts is for the entire unit.

EA: Exhaust Air to outdoors
OA: Outdoor Air intake
RA: Room Air to be exhausted

FA: Fresh Air to inside







DOOR REMOVED

For more information contact us at www.solerpalau-usa.com or 1.800.961.7370 for additional submittal drawings. Soler & Palau will not be responsible for fabrication changes or errors resulting from customer use of a non-current submittal drawing.

